To original state in

PRAHLADRAI DALMIA LIONS COLLEGE OF COMMERCE & ECONOMICS

Sunder Nagar, S.V. Road Malad (w), Mumbai 400064

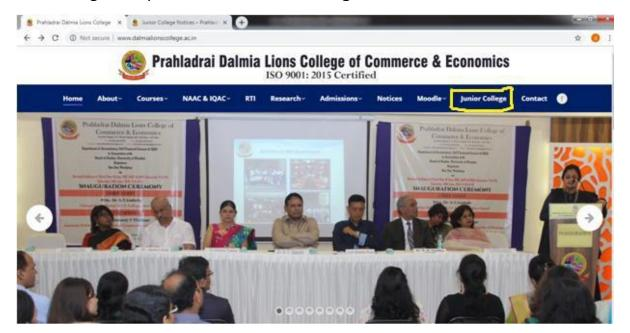
ISO 9001-2015 CERTIFIED

STEPS FOR F.Y.J.C. FORM FILLING

- 1. Before filling up the online form keep following documents ready with your academic & Personal details.
 - a. Government online form (Part -1 and Part -2).
 - b. Marksheet of 10 th std.
 - c. School Leaving certificate.
 - d. Social Reservation Certificate (If applicable)
 - e. Cast certificate. (If applicable)
 - f. Students Aadhar Card.
 - g. First and Last page of Ration card (For girl student If applicable)
 - h. Residential proof.
 - i. Passport size Photograph.
 - j. Signature of student and parent.

Note:

- Students Other than Maharashtra Board have to submit hardcopy of Transfer Certificate/Migration Certificate/Passing Certificate at college office as and when demanded.
- All Scanned copies of documents must be in Pdf format.
- Student must have valid & active E-mail Id which can be easily accessible for further correspondence.
- 2. Visit College Website www.dalmialionscollege.ac.in
- 3. Through Computer click on Junior college Tab.



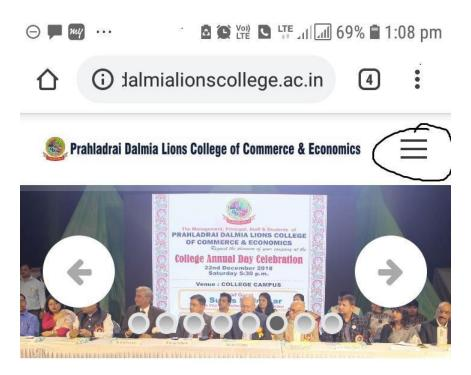


PRAHLADRAI DALMIA LIONS COLLEGE OF COMMERCE & ECONOMICS

Sunder Nagar, S.V. Road Malad (w), Mumbai 400064

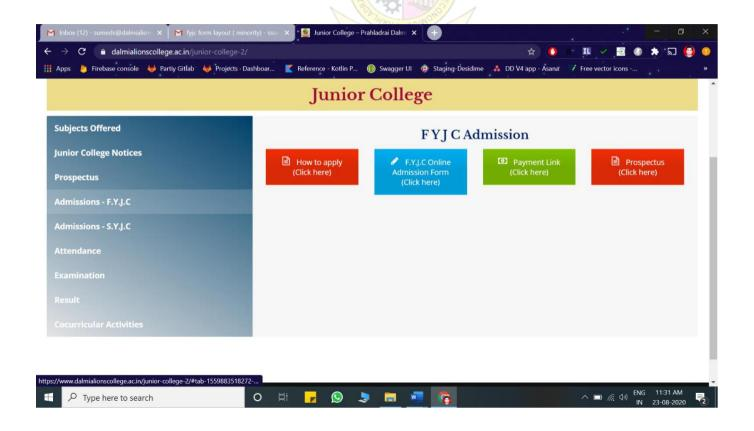
ISO 9001-2015 CERTIFIED

Or Through Mobile click on Triple Bar next to college name & then click on **Junior College** tab.



- 4. Click on Admission F.Y.J.C.
- 5. Click on How To Apply Tab.

Go through all the Tutorial Videos of admission process carefully to avoid confusion.



6. Click on F.Y.J.C. Online Admission Form link

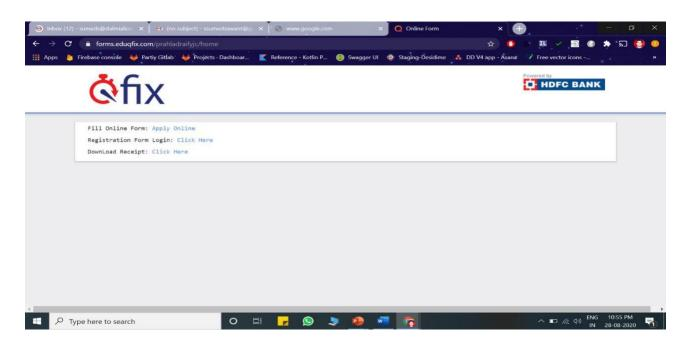


PRAHLADRAI DALMIA LIONS COLLEGE OF COMMERCE & ECONOMICS

Sunder Nagar, S.V. Road Malad (w), Mumbai 400064

ISO 9001-2015 CERTIFIED

7. Click on Apply Online



- 8. All details in the online admission form should be filled up carefully .**Student's active mobile no.** should be filled in the form as it will be used as Registration No. for online payment. (kindly note form once submitted cannot be edited or changed)
- 9. Upload all the required documents carefully.
- 10. Click on "Submit" Button.
- 11. You will be directed to payment gateway to pay admission form charges. (Rs. 100 only)
- 12. Pdf of form will be generated, download and save it for further correspondence.

Note: In case Pdf file of form is not generated you can use User-Id and Password received on your mobile no.to take print out of form through link provided in message.

13. In case of any query related to form filling kindly contact on :-

8369191880/7045758635/Email : <u>info@qfixinfo.com</u> **OR**

For other information and queries related to admission process join Telegram group.

Download Telegram App and Click on the Following link to Join the group.

Telegram Group Name: P.DALMIA COLLEGE FYJC ADMISSIONS 2020-2021 GR-2

Link to join Telegram group: https://t.me/joinchat/NuLnakgDicDciVuczpWVYw

All the important messages(SMS) regarding admission process will be sent to the students only on <u>register mobile number</u> which is submitted by the student on Government Portal for Online Admission.

Anil Bagade Incharge

Kiran Mishra
Incharge

Dr. Kiran Mane I/C Principal

BHMCML