# The Annual Quality Assurance Report (AQAR) of the IQAC

Part – A

# I. Details of the Institution

1.1 Name of the Institution	Prahladrai Dalmia Lions College of Commerce & Economics
1.2 Address Line 1	Sunder Nagar , Off S.V.Road
Address Line 2	Malad(W)
City/Town	Mumbai
State	Maharashtra
Pin Code	400 064
Institution e-mail address	dalmialionscollege@gmail.com
Contact Nos.	02228725792
Name of the Head of the Institution	Dr. N.N.Pandey
Tel. No. with STD Code:	R: 022- 28769428
Mobile:	9820518042

Ms. S.A.Mandavawalla Name of the IQAC Co-ordinator: Mobile: 9892398615 iqacpdl@yahoo.com IQAC e-mail address: 1.3 NAAC Track ID (For ex. MHCOGN 18879) MHCOGN11009 1.4 NAAC Executive Committee No. & Date:

1.5 Website address:

Web-link of the AQAR:

http://www.dalmialionscollege.ac.in/DisplayPage.aspx?page=go&ItemID=68

EC/66/RAR/063

**1.6 Accreditation Details** 

Sr. No.	Cycle	Grade	CGPA	Year of Accreditation	Validity Period
1	1st Cycle	В	73%	2004-2005	2004-2009
2	2nd Cycle	В	2.56	2013-2014	2013-2018

www.dalmialionscollege.ac.in

1.7 Date of Establishment of IQAC :

DD/MM/YYYY

27-02-2004

1.8 AQAR for the year (for example 2010-11)

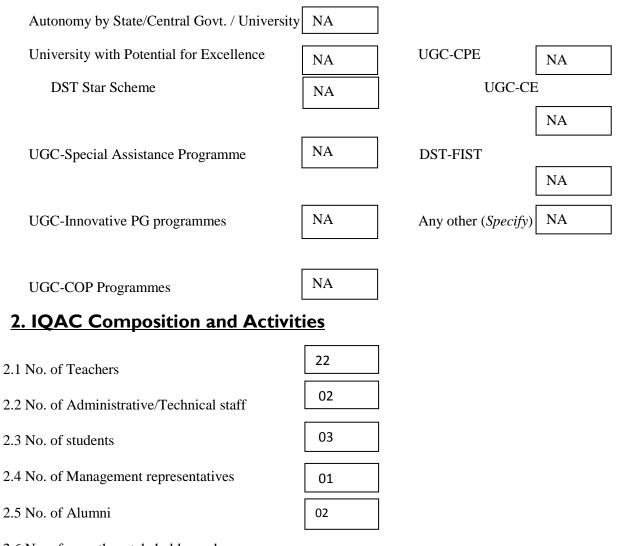
2013-2014

# 1.9 Details of the previous year's AQAR submitted to NAAC after the latest Assessment and Accreditation by NAAC ((for example AQAR 2010-11submitted to NAAC on 12-10-2011)

AQAR : 2012-2013 submitted to NAAC on 26 -11-2013

1.10 Institutional Status			
University	State 🗸	Central	Deemed Private
Affiliated College	Yes 🗸	No 🗌	
Constituent College	Yes	No	
Autonomous college of UGC	Yes	No	
Regulatory Agency approved Instit	tution	Yes 🗸	No
(eg. AICTE, BCI, MCI, PCI, NCI)			
Type of Institution Co-educatio	on √	Men	Women
Urban	$\checkmark$	Rural	Tribal
Financial Status Grant-in-a	aid	UGC 2(f)	UGC 12B $$
Grant-in-aid	d + Self Finan	icing 🗸	Totally Self-financing
1.11 Type of Faculty/Programme			
Arts Science	Commerc	ce 🗸 Lav	w PEI (Phys Edu)
TEI (Edu) Engineering	; 🗌 Hea	alth Science	Management
Others (Specify)	B.Sc.(IT)		
1.12 Name of the Affiliating University	ty (for the Cc	olleges)	Mumbai University

1.13 Special status conferred by Central/ State Government-- UGC/CSIR/DST/DBT/ICMR etc .



- 2.6 No. of any other stakeholder and community representatives
- 2.7 No. of Employers/ Industrialists
- 2.8 No. of other External Experts
- 2.9 Total No. of members
- 2.10 No. of IQAC meetings held

2.11 No.	of meetings	with variou	s stakeholders:
2.11 110.	or meetings	with valiou	s stukenoraers.

Non-Teaching Staff Students 02

-	
03	
18	
02	

No.

Alumni

80

02

Faculty	02
Others	02

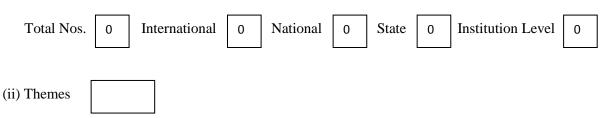
2.12 Has IQAC received any funding from UGC during the year? Yes

No

If yes, mention the amount

2.13 Seminars and Conferences (only quality related)

(i) No. of Seminars/Conferences/ Workshops/Symposia organized by the IQAC



#### 2.14 Significant Activities and contributions made by IQAC

Preparation for Self Study Report and assisted in for reaccreditation preparation to NAAC coordinator

2.15 Plan of Action by IQAC/Outcome

The plan of action chalked out by the IQAC in the beginning of the year towards quality enhancement and the outcome achieved by the end of the year \*

	Plan of Action	Achievements
1.	Organising UGC sponsored Seminars by departments	Conducted UGC sponsored seminar
2.	Processing of CAS	Verified the documents and forwarded to authority for further action
3.	Non-Teaching staff	A talk was organised on 'Data recovery' by our Alumni

\* Attach the Academic Calendar of the year as Annexure.

2.15 Whether the AQAR was placed in statutory body	Yes $\sqrt{NO}$
Management $$ Syndicate	Any other body
Provide the details of the action taken	
Suggestions made by management were in	ncorporated

### Criterion – I

# I. Curricular Aspects

Level of the	Number of	Number of	Number of	Number of value
Programme	existing	programmes added	self-financing	added / Career
	Programmes	during the year	programmes	Oriented
	Aided			programmes
PhD	-	-	-	-
PG		-	02	-
UG	01	01	05	-
PG Diploma	-	-	-	-
Advanced Diploma	-	-	-	-
Diploma	-	-	-	-
Certificate	-	-	-	-
Others	-	-	-	-
Total	01	01	07	-
· · · ·				
Interdisciplinary	-	-	-	-
Innovative	-	-	_	-

1.1 Details about Academic Programmes

1.2 (i) Flexibility of the Curriculum: CBCS/Core/Elective option / Open options (ii) Pattern of programmes:

Pattern	Number of programmes
Semester	09
Trimester	NA
Annual	NA

 $\sqrt{}$ 

1.3 Feedback from stakeholders* (On all aspects)	Alumni	Parents	Employers	Students $$
Mode of feedback :	Online	Manual $$	Co-operating scl	hools (for PEI)

\*Please provide an analysis of the feedback in the Annexure

1.4 Whether there is any revision/update of regulation or syllabi, if yes, mention their salient aspects.

No revision / update of regulation or syllabi took place in assessment year

1.5 Any new Department/Centre introduced during the year. If yes, give details.

The institution was the Centre of ICAI

### Criterion – II

### 2. Teaching, Learning and Evaluation

2.1 Total No. of	Total	Asst. Professors	Associate Professors	Professors	Others
permanent faculty	21	12	08	-	01

05

- 2.2 No. of permanent faculty with Ph.D.
- 2.3 No. of Faculty Positions Recruited (R) and Vacant (V) during the year

t	Asst. Associate Professors Professors		Professors		Others		Total			
ι	R	V	R	V	R	V	R	V	R	V
	15	03	08	-	-	-	02	-	25	03

08

2.4 No. of Guest and Visiting faculty and Temporary faculty

20 06

2.5 Faculty participation in conferences and symposia:

No. of Faculty	International level	National level	State level
Attended		08	-
Presented papers	05	06	03
Resource Persons	-	-	-

2.6 Innovative processes adopted by the institution in Teaching and Learning:

Use of ICT in teaching and learning

2.7 Total No. of actual teaching days during this academic year

181

2.8 Examination/ Evaluation Reforms initiated by the Institution (for example: Open Book Examination, Bar Coding, Double Valuation, Photocopy, Online Multiple Choice Questions)

Masking of papers and providing photocopies

2.9 No. of faculty members involved in curriculum Restructuring /revision/syllabus development 0 0

as member of Board of Study/Faculty/Curriculum Development workshop

2.10 Average percentage of attendance of students

80%

0

2.11 Course/Programme wise distribution of pass percentage :

Title of the	Total no. of			Div	vision		
Programme	students appeared	O grade	A grade	B grade	C grade	D grade	E grade
B.Com	604		37	182	188	28	
BMS	174	09	101	44			
BAF	43	04	25	02			
M.Com(AC)	58	01	17	18			08
M.Com(Mgmt)	39	02	12	10			10

2.12 How does IQAC Contribute/Monitor/Evaluate the Teaching & Learning processes:

IQAC contributes to teaching learning processes in following ways.

- It monitors the teaching –learning process by encouraging the teachers to plan well in advance regarding the methodology of teaching and setting of goals in terms of learning outcome
- Faculty is requested to make the teaching plan.
- Admission process is monitored by the members of IQAC.
- The tutorials and practicals are planned and executed by taking help of IQAC members.
- IQAC members also plan and accompany for Industrial Visit

#### 2.13 Initiatives undertaken towards faculty development

Faculty / Staff Development Programmes	Number of faculty benefitted
Refresher courses	03
UGC – Faculty Improvement Programme	-
HRD programmes	-
Orientation programmes	03
Faculty exchange programme	-
Staff training conducted by the university	-
Staff training conducted by other institutions	-
Summer / Winter schools, Workshops, etc.	-
Others	01

#### 2.14 Details of Administrative and Technical staff

Category	Number of Permanent Employees	Number of Vacant Positions	Number of permanent positions filled during the Year	Number of positions filled temporarily
Administrative Staff	26	12	-	18
Technical Staff	01	-	-	-

## Criterion – III

### 3. Research, Consultancy and Extension

3.1 Initiatives of the IQAC in Sensitizing/Promoting Research Climate in the institution

- Planning of seminars and guest lectures on research related matters
- Earmarking funds for research

3.2 Details regarding major projects (UGC sponsored)

	Completed	Ongoing	Sanctioned	Submitted
Number				01
Outlay in Rs. Lakhs				

3.3 Details regarding minor projects: No UGC sponsored minor research projects were undertaken.

	Completed	Ongoing	Sanctioned	Submitted
Number				
Outlay in Rs. Lakhs				

3.4 Details on research publications

	International	National	Others
Peer Review Journals	02	-	-
Non-Peer Review Journals	-	-	-
e-Journals	-	-	-
Conference proceedings	02	01	-

3.5 Details on Impact factor of publications:

Range		Average
-------	--	---------

h-index

dex \_\_\_

Nos. in SCOPUS

3.6 Research funds sanctioned and received from various funding agencies, industry and other organisations

Nature of the Project	Duration Year	Name of the funding Agency	Total grant sanctioned	Received
Major projects	-	-	-	-
Minor Projects	-	-	-	-
Interdisciplinary Projects	-	-	-	-
Industry sponsored	-	-	-	-
Projects sponsored by the University/ College	2013-14	Mumbai University	Rs.1,15000	Rs. 72,000
Students research projects (other than compulsory by the University)	-	-	-	-
Any other(Specify)	-	-	-	-
Total			1,15,000	Rs. 72,000

3.7 No. of books published	SN No.	07	Cl	napters in 1	Edited Bo	ooks					
3.8 No. of University Depart			ISBN No								
		_				_					
UGC-SAP CAS DST-FIST											
I	DPE					L D	BT Scher	ne/funds			
-	Autono			CPE CE			BT Star S ny Other				
1	1,011						ily Other				
3.10 Revenue generated thro	ough c	onsulta	ancy	Nil							
3.11 No. of conferences		Leve	el	Internation	nal	National	State	University	College		
		Numb	ber			02					
organized by the Institut	ion	Spons	oring			UGC					
		agencies									
<ul><li>3.13 No. of collaborations</li><li>3.14 No. of linkages created</li></ul>	3.12 No. of faculty served as experts, chairpersons or resource persons 07										
From Funding agency			From	Managemen	t of	Universit	y/College	Rs. 30,00	0		
Total	Rs. 30	.000									
3.16 No. of patents received			 				· · · ]				
5.10 100. of patents received	i unis	year	Type	of Patent	Δ.		Number				
			Na	tional		pplied ranted					
		-	Testern	( 1		pplied					
			meri	national	G	ranted					
			t ommercialised —			pplied					
					G	ranted					
3.17 No. of research awards, Of the institute in the y		gnition	s recei	ved by facu	lty a	and researc	ch fellows	5			

Total	International	National	State	University	Dist	College
-	-	-	-	-	-	

3.18 No. of faculty from the Institution who are Ph. D. Guides and students registered under them0301	
3.19 No. of Ph.D. awarded by faculty from the Institution 0	
3.20 No. of Research scholars receiving the Fellowships (Newly enrolled	+ existing ones)
JRF 0 SRF 0 Project Fellows 0	Any other 0
3.21 No. of students Participated in NSS events:	
University level 04	State level 04
National level 0	International level 0
3.22 No. of students participated in NCC events:	
University level NA	State level NA
National level NA	International level NA
3.23 No. of Awards won in NSS:	
University level 0	State level 0
National level 0	International level 0
3.24 No. of Awards won in NCC:	
University level	State level NA
National level	International level
NA	A
3.25 No. of Extension activities organized	NA
University forum 7 College forum 24	
NCC 0 NSS 26	Any other 5

3.26 Major Activities during the year in the sphere of extension activities and Institutional Social Responsibility

- Distribution of notebooks, blankets to students in Ashram Shala, Health checkup at Ashram Shala, Vikramgad
- Conducted Socio-Economic survey by Department of LifeLong Learning & Extension(DLLE) students.
- Mega Health Checkup, eye checkup, free distribution of spectacles, aanaj daan, for slum residents.

# Criterion – IV 4. Infrastructure and Learning Resources

4.1 Details of increase in infrastructure facilities:

Facilities	Existing	Newly created	Source of	Total
			Fund	
Campus area	5,787 sq. mts			5,787 sq. mts
Class rooms	23	11	Mgmt.	
Laboratories	*03	02*	Mgmt	02*
	(Discontinued)	(Combined)		
Seminar Halls	-	01	Mgmt	01
No. of important equipments purchased ( $\geq$ 1-0 lakh) during the current year.	-	01	UGC	01
Value of the equipment purchased during the year (Rs. in Lakhs)	-	4.55 Lakh	UGC	-
Others	-	-	-	-

\*One Computer lab created with the capacity of 94 computers.

4.2 Computerization of administration and library

Use of Tally software in administration Subscription to N-LIST of INFLIBNET

### 4.3 Library services:

	Ex	isting	N	ewly Added	Total		
	No.	Value	No.	Value	No.	Value	
Text Books	9,491	Rs.3,519,512.85	1,659	Rs.51,8843.72	11,150	Rs.4,03,835,6.57	
Reference Books	18,631	combined value of Books & Journals	635	combined value of Books & Journals	19,266	combined value of Books & Journals	
e-Books	41	Rs.15,263/-	-	-	41	Rs.15,263/-	
Journals	44	-	-	-	44	-	
e-Journals	N-list subscription	Rs.5,000/-	-	-	-	Rs.5,000/-	
Digital Database	-	-	-	-	-	-	
CD & Video	708	Rs.11,980/-	30	-	738	Rs.11,980/-	
Others (specify)	-	-		-	-	-	

4.4 Technology up gradation (overall)

	Total Computers	Computer Labs	Internet	Browsing Centres	Computer Centres	Office	Depart- ments	Others
Existing	93	03	1	01	01	01	05	-
Added	60	02	-	-	-	-	-	-
Total	153	02	1	01	01	01	05	-

4.5 Computer, Internet access, training to teachers and students and any other programme for technology Upgradation (Networking, e-Governance etc.)

A talk by our Alumni was held on "Data Recovery" for non teaching staff

4.6 Amount spent on maintenance in lakhs :

i) ICT	Rs. 56,217
ii) Campus Infrastructure and facilities	Rs.40,719,311
iii) Equipments	Rs.4,29,503
iv) Others	Rs.25,843
Total :	Rs. 4,12,30,874

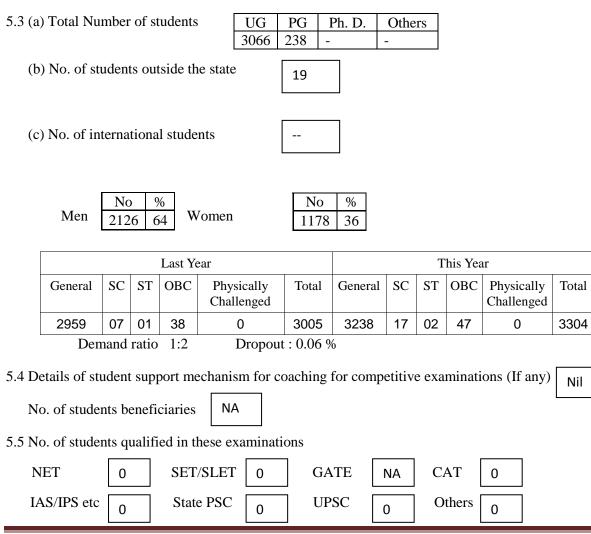
# Criterion – V 5. Student Support and Progression

5.1 Contribution of IQAC in enhancing awareness about Student Support Services

- Anti ragging rules publicised and zero tolerance for such incidents on campus
- Grievance redressal mechanism in place
- Scholarship for students from institution
- Freeship and instalment facilities for payment of fees

5.2 Efforts made by the institution for tracking the progression

- Result analysis after and before remedial and intensive coaching
- Introduction of add-on and value added courses
- Feedback and evaluation before and after industrial visits



Revised Guidelines of IQAC and submission of AQAR

- 5.6 Details of student counselling and career guidance
  - Career Guidance Cell of the college organised 15 programs in which 2003 students participated.
  - 720 participated in campus selection

No. of students benefitted

79

5.7 Details of campus placement

	Off Campus		
Number of Organizations Visited	Number of Students Participated	Number of Students Placed	Number of Students Placed
	720	79	-

5.8 Details of gender sensitization programmes

5.6 Details of gender sensitization programmes							
Women Development Cel	l organis	sed following pr	ogran	ns during the year 20	13-14		
Program 1: Conducted on	10 <sup>th</sup> Se	pt. 2013 on 'He	alth &	t Hygiene' in which I	Dr. Anjali		
Agarwal was	the chie	ef guest and Dr.	Neha	Shah, the leading gyr	necologist		
was invited to	o deliver	a talk to addres	s our g	girl students.			
Program 2: Conducted on 5 <sup>th</sup> Feb 2014 in which Dr. Urmila Suleka , Obstetrics & Gynec was invited on 5 <sup>th</sup> Feb 2014 to brief the students on general health awareness such as breast Cancer, Cervical Cancer ,Thyriod ,Blood sugar, Deficiency of							
B12 , Vitamin	B12, Vitamin D and Iron etc.						
5.9 Students Activities							
5.9.1 No. of students participated	in Sports	s, Games and othe	r event	S			
State/ University level	84	National level	05	International level	0		
No. of students participated	l in cultu	ral events					
State/ University level	975	National level	55	International level	0		
5.9.2 No. of medals /awards won by students in Sports, Games and other events							
Sports : State/ University level	04	National level	02	International level	0		
Cultural: State/ University level	02	National level	0	International level	0		

### 5.10 Scholarships and Financial Support

	Number of students	Amount
Financial support from institution	24	Rs.1,20,790
Financial support from government	NA	Rs. 1,12,531
Financial support from other sources	-	-
Number of students who received International/ National recognitions	-	-

#### 5.11 Student organised / initiatives

Fairs	: State/ University level	0	National level	0	International level	0
Exhibiti	on: State/ University level	0	National level	0	International level	0
5.12 N	lo. of social initiatives under	rtaken by	the students	01		

5.13 Major grievances of students (if any) redressed: Nil

### Criterion – VI

### 6. Governance, Leadership and Management

6.1 State the Vision and Mission of the institution

Vision

To groom the students as icons of tomorrow, potentially contributing to commerce, trade and industry; progress and development of the society, keeping in mind, at the same time, the ethical values of humanity.

Mission

'Providing quality commerce education, using innovative teaching methods and ensuring holistic development of students, who will serve society through value based business practices.'

6.2 Does the Institution has a management Information System

m Yes

6.3 Quality improvement strategies adopted by the institution for each of the following:

- 6.3.1 Curriculum Development
  - Participation of teachers at various seminars organised by Board of Studies in revision of syllabus
  - Communicating feedback of courses given by students to board of studies
  - Organisation of seminars on review of new syllabus
- 6.3.2 Teaching and Learning
  - Increased use of ICT
  - Conducted remedial and intensive coaching
  - Identification of slow learners and strategies to increase their learning index
  - Organisation of guest and expert lectures
  - Students sent for quiz and elocution competition
  - Interactive teaching learning through practical / tutorial/ presentation / viva voce etc.

### 6.3.4 Research and Development

Promotion of research climate via participation, presentation of papers, provision of ISBN publications

#### 6.3.5 Library, ICT and physical infrastructure / instrumentation

- Addition of books and journals in library
- Introduction of open book access system in library
- Organisation of book exhibition
- Best user of library among the students were given prizes
- More class rooms available for professional courses
- Increased enrolment in Language lab for enhanced skill of English speaking
- 62 new computers purchased

#### 6.3.6 Human Resource Management

- Increased appointments of qualified teaching staff
- Welfare schemes for teaching and non-teaching staff
- Organisation of expert lectures
- Provision of redressal mechanism
- Organisation of guest lectures for creating awareness and promotion of e-proficiency

#### 6.3.7 Faculty and Staff recruitment

• Increased appointments of qualified teaching staff

6.3.8 Industry Interaction / Collaboration

Industrial visits organised by professional courses

- 6.3.9 Admission of Students
- Organised career fare
- Advertisements of professional
- courses through various medias.

6.4 Welfare schemes for	Teachi	ng	Nil			
	Non- teaching		Nil			
	Studen	ts	Nil			
6.5 Total corpus fund gener	ated	Rs. 31,	96,298.00	)		
6.6 Whether annual financia	ıl audit l	has been	done	Yes V	No	

6.7 Whether Academic and Administrative Audit (AAA) has been done?

Audit Type	Ex	ternal	Inter	rnal
	Yes/No	Yes/No Agency		Authority
Academic	No	-	Yes	IQAC
Administrative	No	-	Yes	IQAC

6.8 Does the University/ Autonomous College declares results within 30 days?

For UG Programmes

Yes	٧	No	
-----	---	----	--

For PG Programmes

6.9 What efforts are made by the University/ Autonomous College for Examination Reforms?

Introduction of semester system with CBGS by Mumbai University

6.10 What efforts are made by the University to promote autonomy in the affiliated/constituent colleges?

Yes

'A' grade colleges are encouraged to proceed for Autonomy

6.11 Activities and support from the Alumni Association

- Assistance in optimum use of ICT.
- Orientation to current students
- Assistance in conducting various events by the college
- Sponsorship of mega events like Dalmia Lions Utsav and Khel Mahotsav

#### 6.12 Activities and support from the Parent – Teacher Association

- Assistance in placements
- Sponsorship in college events

#### 6.13 Development programmes for support staff

- Organised workshop on 'Disaster Management'
- Promoted skill development program

#### 6.14 Initiatives taken by the institution to make the campus eco-friendly

- Rain water harvesting scheme
- Tree plantation on college campus
- Discouraging use of plastic bags
- Recycling of unused papers of notebooks and supply to slums
- Students sent for training for paper bag making

#### Criterion – VII

#### 7. Innovations and Best Practices

7.1 Innovations introduced during this academic year which have created a positive impact on the functioning of the institution. Give details.

Water harvesting facility introduced

- 7.2 Provide the Action Taken Report (ATR) based on the plan of action decided upon at the beginning of the year
  - Preparation of documents NAAC peer team visit

NA

Preparation for NAAC peer team visit

7.3 Give two Best Practices of the institution (please see the format in the NAAC Self-study Manuals)

7.4 Contribution to environmental awareness / protection

Water harvesting and tree plantation projects

Yes

No

7.5 Whether environmental audit was conducted?

7.6 Any other relevant information the institution wishes to add. (for example SWOT Analysis)

- The institution has multi talented students who are nurtured by committed staff. The infrastructure has been upgraded to match with the new courses added each year.
- · New appointments on regular basis cannot be made due to Government restrictions
- · The institute is taking all initiatives to introduce new courses on demand of students

#### 8. Plans of institution for next year

- Student Employment Enrichment Development to be introduced
- New courses to be introduced

MIS software to be installed to integrate all wings of the institution

Name S.A. Mandavawalla Name PANDEY AM Signature of the Coordinator, IQAC Signature of the Chairperson, IQAC \*\*\* 29 JAN 2015 RAHLADRA DAL COMMER ALAD (W). SUNDER Revised Guidelines of IQAC and submission of AOAR Page 21

### Academic Calendar 2013-14

Date	Detail
10 <sup>th</sup> June	College reopens
12 <sup>th</sup> June	Commencement of B.Com lectures
17 <sup>th</sup> June	SYBCom (Sem IV) additional examination result
18 <sup>th</sup> June	FYBCom (Sem II) additional examination result
18 <sup>th</sup> July	Research cell meeting
26 <sup>th</sup> July	An event by Self-financed course for sharpening marketing skill
21 <sup>st</sup> Aug	FY/SY/TY periodic examination
3 <sup>rd</sup> Aug	Inauguration of NSS activities
15 <sup>th</sup> Aug.	Azadi celebration and Alumni/Parent teachers' meeting
17 <sup>th</sup> Aug	Research Cell activity
3 <sup>rd</sup> /4 <sup>th</sup> Sept	Workshop by NSS unit on 'Disaster preparedness'
6 <sup>th</sup> Sept	Hindi Sahitya Parishad Inauguration
19 <sup>th</sup> Sept	Marathi Vangmay Mandal Inauguration
25 <sup>th</sup> Sept	UGC sponsored National level seminar by Department of Commerce/Economics
30 <sup>th</sup> Sept	Semester end examination- FY/SYBCom
9 <sup>th</sup> Oct onwards	CAP for FY/SY examinations
31 <sup>st</sup> Oct	College closed for Diwali vacation
1 <sup>st</sup> Nov to 23 <sup>rd</sup> Nov	Diwali Vacation
25 <sup>th</sup> Nov	College reopens
25 <sup>th</sup> Nov	Result Declaration of first and third semester
25 <sup>th</sup> Nov	Students' Council meeting
26 <sup>th</sup> Nov	Peace Rally by NSS

2 <sup>nd</sup> Dec	Accepting verification forms for 1st and 3rd semester examination(Bcom)
8 <sup>th</sup> Dec	Alumni & Parent-teachers' meeting
9 <sup>th</sup> Dec	Meeting of Grievance Committee
10 <sup>th</sup> Dec	Result declaration of self-financed courses
11 <sup>th</sup> Dec	Accepting verification forms self-financed courses
15 <sup>th</sup> Dec	Declaration of result of verification self-financed courses
17 <sup>th</sup> Dec	Declaration of result of verification (Bcom)
23 <sup>rd</sup> Dec	Khel Maotsav
24 <sup>th</sup> Dec	Khel Maotsav
3 <sup>rd</sup> Jan	Programme -Womens' Development Cell
5 <sup>th</sup> Jan	Seven-Days residential NSS camp
8 <sup>th</sup> Jan	Library Committee meeting
10 <sup>th</sup> Jan	Second Term DLLE training programme
10 <sup>th</sup> Jan	Second Term Periodic test for FY/SY/TY
12 <sup>th</sup> Jan	Yuva Divas celebration by NSS/DLLE
15 <sup>th</sup> Jan	Dalmia Lions Utsav
16 <sup>th</sup> Jan	Dalmia Lions Utsav
17 <sup>th</sup> Jan	Degree College Annual Day
23 <sup>rd</sup> Jan	Annual Sports Day
25 <sup>th</sup> Jan	UGC sponsored Seminar by English Department
30 <sup>th</sup> Jan	Prize distribution
18 <sup>th</sup> Feb	Research cell meeting
1 <sup>st</sup> Mar	Semester 2 and 4 examinations (Bcom)
10 <sup>th</sup> Mar	IQAC meeting
16 <sup>th</sup> Mar	Alumni & Parent-teachers' meeting
18 <sup>th</sup> Mar	Additional examination of 1st and 3rd semesters (Bcom)

22 <sup>nd</sup> Mar	Meeting of Local Managing Committee
1 <sup>st</sup> Apr	Result declaration of 2nd and 4th semesters (Bcom)
2 <sup>nd</sup> Apr	Accepting verification forms for 2nd and 4th semester examination (Bcom)
7 <sup>th</sup> Apr	Semester 2 and 4 examinations (Self-financed courses)
17 <sup>th</sup> Apr	Declaration of result of verification (Bcom)
21 <sup>st</sup> Apr	Additional examination of 2nd and 4th semesters (Bcom)
30 <sup>th</sup> Apr	Staff meeting
19 <sup>th</sup> May	Result declaration of 2nd and 4th semesters (Bcom)
20 <sup>th</sup> May	Accepting verification forms for 2nd and 4th semester examination (Self-Financed courses)
24 <sup>th</sup> May	Declaration of result of verification (Self-financed courses)

# **Feedback from Students**

Sr.	Name of teacher	FYBCom	SYBCom	TYBCom
No.				
1	Dr. N.N.Pandey (Prin).	3.25	-	-
2.	Mr. S.V.Chandratre(Vice Principal)	3.14	2.98	2.85
3.	Ms. S.A.Mandavawalla	2.8	-	3.1
4.	CA D.M.Kadhi	2.9	-	3.1
5.	CA B.K.Patel	-	2.7	2.6
6.	Dr.S.S.Desai	2.7	-	2.8
7.	Mr.S.N.Hatekar	2.4	-	2.3
8.	Ms.Sharada Gaitonde	2.8	2.85	2.70
9.	Mr.Kiran Mane	2.5	2.6	2.6
10.	Mr.Shiva Padme	-	2.5	2.4
11.	Mr.Rajesh Ruke	2.75		2.65
12.	Ms.Madhvi Nigoskar	2.86	2.75	2.86
13.	Ms. Shami Nimgulkar Kamble	3.10	3.5	3.25
14.	Ms Emilia Noronha	3.33	-	-
15.	Mr Sachin Bansode	2.30	2.40	2.33
16.	Ms Subhashini Naikar	3.0	3.1	-
17	Dr.J.P.Yadav	2.9	-	-
18	Mr.Mahendra Pachadkar	-	2.5	-
19	Dr.Sunita Tidke	-	2.5	2.6

Sr.	Name of teacher	BMS	BAF	BFM	BBI	BMM	B.Sc.(IT)	M.Com
No.								
20	Mr. Sachin	3.9	3.9	3.8	3.85	3.85	3.75	3.9
	Vedpathak							
21	Ms. Shakuntala	3.9	3.8	-	-	-	-	3.8
	Yadav							
22	Ms. Amita Singh	3.7	3.75	3.7	-			
23	Ms. Anita Garg	3.75	-	3.7	-	3.8		
24	Ms. Kinnarrie Singh	3.7	3.75	-	-		-	3.75
25	Ms. Trupti Shah	3.75	-	-	-			
26	Mr. Peeyush Tiwari	3.6	-	-	-			
27	Mr. Dilip Badheka	3.6	-	-	-			
28	Ms. Archna Dubey	3.5	-	3.25	3.4			
29	Ms. Priti Yadav	3.75	-	-	-			
30	Ms. Bhavna Pathare	3.75	-	-	-			
31	Ms. Jayshri	3.5	-	-	-	3.3		
32	Mr. Vikram Yadav	3.75	-	-	-			
33	Ms. Aadity Sharma	3.8	3.5	-	-			3.7
34	Dr. Vijay Satra	3.8	3.8	-	-			3.9

### PRAHLADRAI DALMIA COLLEGE OF COMMERCE & ECONOMICS

Sunder Nagar, Malad (West), Mumbai – 400 064.

Parameters	Teacher:	В	С	D
i di di litero	Very Good	Good	Satisfactory	Unsatisfactory
1. Knowledge base of the teacher (as perceived by you)				
2. Communication Skills (in terms of				
articulation and comprehensibility)				
3. Sincerity / Commitment of the				
teacher				
4. Interest generated by the teacher				
5. Ability to integrate course material				
with environment/other issues, to provide a broader perspective				
<ol> <li>Ability to integrate content with other courses</li> </ol>				
7. Accessibility of the teacher in and out				
of the class (includes availability of the teacher to motivate further study				
and discussion outside class)				
8. Ability to design quizzes /Tests /assignments / examinations and				
projects to evaluate students				
understanding of the course				
9. Provision of sufficient time for				
feedback				
10. Overall rating				
Please rate the teacher on the following	ng attributes usi	ng the 4 -	point scale show	ı ın
4.00 3.00 2	.00 1.50	)	0.0	
AB	Ç		Р	
· · · · · · · · · · · · · · · · · · ·			······ ¥	
Very Good Good Sa	atisfactory L	Insatisfac	ton	